

Uttar Pradesh Journal of Zoology

Volume 45, Issue 20, Page 181-189, 2024; Article no.UPJOZ.4225 ISSN: 0256-971X (P)

# Species Composition and Diversity of Zooplankton in Chackferi Stream, Tarai Region, Uttarakhand, India

# Ranjeeta a++\* and Rajni Mehra b#

 <sup>a</sup> Department of Zoology, Indira Priyadarshini Govt Girls PG College of Commerce, Haldwani, (263139), Nainital, Uttarakhand, India.
<sup>b</sup> Department of Zoology, Govt. Model Degree College, Devidhura (262580), Champawat, Uttarakhand, India.

#### Authors' contributions

This work was carried out in collaboration between both authors. Both authors read and approved the final manuscript.

#### Article Information

DOI: https://doi.org/10.56557/upjoz/2024/v45i204575

#### **Open Peer Review History:**

This journal follows the Advanced Open Peer Review policy. Identity of the Reviewers, Editor(s) and additional Reviewers, peer review comments, different versions of the manuscript, comments of the editors, etc are available here: https://prh.mbimph.com/review-history/4225

**Original Research Article** 

Received: 17/08/2024 Accepted: 19/10/2024 Published: 28/10/2024

# ABSTRACT

Present study deals with the analysis of species composition and diversity of zooplankton in Chackferi stream. For this investigation samples were collected by monthly intervals for a period of September 2020 to August 2022. A total of 28 species of zooplankton, belonging to 25 genera across 5 groups were identified such as Protozoa (6 species of 6 genera), Rotifera (10 species of 9 genera), Copepoda (7 species of 5 genera), Cladocera (3 species of 3 genera) and Ostracoda (2 species of 2 genera). Rotifera was the dominant group, comprising (36%) of the zooplankton community in Chackferi stream, followed by Copepoda (25%), Protozoa (21%), Cladocera (11%) and Ostracoda (7%). It was noticed that seasonal composition of zooplankton was highest during summer, moderate in winter and autumn and least in monsoon season. Zooplankton are also

++ Research Scholar;

#Assistant Professor; \*Corresponding author: Email: ranjeetaarya908@gmail.com;

*Cite as:* Ranjeeta, and Rajni Mehra. 2024. "Species Composition and Diversity of Zooplankton in Chackferi Stream, Tarai Region, Uttarakhand, India". UTTAR PRADESH JOURNAL OF ZOOLOGY 45 (20):181-89. https://doi.org/10.56557/upjoz/2024/v45i204575. considered as a good bio-indicator to assess the pollution status of a stream. Presence of indicator species like *Brachionus calyciflorus, Brachionus falcatus* and *Mesocyclops leuckarti* reveals that the stream gets organically polluted and rapidly moving toward a eutrophic condition. Therefore, frequent monitoring and proper treatment should be applied for conservation of the stream and its ecosystem.

Keywords: Ecosystem; eutrophication; pollution; species; stream; Zooplankton.

#### **1. INTRODUCTION**

Stream habitats generally have three tropical components as phytoplankton, zooplankton and consumers such as large fishes. Zooplankton are minute, microscopic and free floating organism that play an important role in various aquatic ecosystem. They have some locomotory structures but are not capable of moving against water currents. It occupies an intermediate position in food web in between primary and consumers producers higher like phytoplankton and large fishes (Mahaian 2018). Many of them feed upon bacteria, diatoms and algae and in turn fed by numerous large invertebrates and fishes. It also maintains proper biotic eauilibrium between and abiotic components of the water ecosystem. The freshwater zooplankton are comprised of five groups of invertebrate animals as maior Protozoa, Rotifers, Copepoda, Cladocera and Ostracoda occurring abundantly in all types of aquatic habitats and plays a vital role in energy transfer in an stream ecosystem.

In present days, the aquatic biodiversity is in danger due to pollution and human activities. Deterioration and degradation of water quality is a serious threat to all aquatic life including human beings. Human activities such as domestic, sewage, municipal and industrial waste and agricultural runoff are the primary reasons of deterioration of stream water quality especially in urban areas (Kumar and Khare,2015). This kind of organic load in stream water is the main cause of eutrophication. The

zooplankton community structure and composition is also affected by eutrophication. Some species of rotifers, copepods and cladoceran groups can be used as the indicator of changing trophic status of a stream ecosystem (Ochang et al., 2015). They serve as warning signals to detect excessive algal growth develops in highly enriched water, mainly that collecting sewage water (Babare et al. 2019). The conservation of aquatic biodiversity is an important task because day to day pollution is increasing and their direct effect is on aquatic life.

Zooplankton diversity reflects the water quality and they are the good indicators of changes taking place in the water resources. Physicochemical factors like water discharge, nutrient concentration and light condition etc. are regulate zooplankton abundance in water body (Sharma and Dube, 2018). Various researchers who have thoroughly examined several facets of zooplankton include (Joshep and Yamakanamardi, 2011), (Ramesha and Sophia 2013), (Dutta and Patra, 2013), (Pradhan, 2014), (Bhavimani et al. 2016), (Bhosale, 2019) etc. The present study has been undertaken to determine species composition and diversity of the zooplankton in Chackferi stream. Till date no work has been carried out on this concern. With this view in background, a study was carried out to understand the status of zooplankton diversity Chackferi stream at Tarai region of of Uttarakhand.

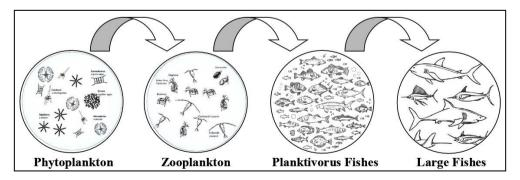


Fig. 1. Figure showing zooplankton play a vital role in food chain and transferring energyfrom phytoplankton (producer) to large fishes (consumer) in a stream ecosystem

#### 2. MATERIALS AND METHODS

# 2.1 Study Area

The district Udham Singh Nagar belongs to the Tarai region of the Kumaon Division. The Rivers of the district are part of the Ganges drainage system. Among them, the Gaula, Kosi, Ramganga and Sharda river drain the areaof the district. The Chackferi stream is one of the tributaries of the Gaula river that originate from Tanda forest near hilly region of Nainital district and flowing through north-west to south-west direction across the agricultural fields before drain into the Gaula river (Fig. 2). It is located between 29º 01' 58" N latitude and 79º 24' 30" E lonaitudes. lts major water utilized for agriculture, irrigation, domestic and industrial purpose.

# 2.2 Collection and Identification of Zooplankton Sample

The present study was carried out for a time period from Sept. 2020 to Aug. 2022 to explore composition and diversity of zooplankton in Chackferi stream at Tarai region, Uttarakhand. Zooplankton samples were collected during at monthly intervals from the stream. For the collection of zooplankton, water samples were filtered through plankton net with a mesh size of 25 µm. The filtrate was then transferred into 100 ml of polyethylene bottle and preserved with 4% formalin for zooplankton analysis. Sample bottle was gradually shaken in the lab to ensure that the specimen was evenly distributed. Then 1 ml of sample was taken on a Sedgewick-Rafter counting cell chamber with the help of a pipette. A coverslip was used to prevent the formation of air bubbles. Then the samples were observed under a compound microscope with 10X and 20X Systematic identification magnifications. of zooplankton was made by with the help of standard books and taxonomic kevs (Edmondson, 1959), (Pennak, 1978), (Battish, 1992).

# 3. RESULTS

Zooplankton is one of the most important biotic components in an aquatic ecosystem that influencing all the functional aspects of it such as food web, energy flows and cycling of nutrients (Fig.1). A total 28 species of zooplankton belonging to 25 genera, 18 families, 12 order and 9 classes of zooplankton were recorded in Chackferi stream qualitatively. These species are belonging across 5 groups as Rotifera, Protozoa, Copepoda, Cladocera and Ostracoda (Table 1). Rotifera was the dominant group, comprising 36% of the zooplankton community in Chackferi Stream, followed by Copepoda at 25%, Protozoa at 21%, Cladocera at 11%, and Ostracoda at 7%. (Fig. 3 and Fig. 4)

# 3.1 Rotifera

Out of 28 species, Rotifera composed 10 species of 9 genera such as Brachionus calyciflorus, Brachionus falcatus, Keratella sp., Monostyla sp., Lecane sp., Cephalodella auriculata, Asplanchna sp., Trichocera sp., Lepadella sp. and Roteria rotatoria belonging to 7 family as Brachionidae. Lecanidae. Notommatidae. Asplanchnidae. Trichoceridae, Lepadellidae, Philodinida, 2 order and 2 class respectively. Among these Brachionus calyciflorus was the dominant Rotifers throughout species. appears autumn and summer seasons but some species like Lecane sp. and Asplanchna sp. were absent in monsoon and winter season (Table 2).

# 3.2 Protozoa

Protozoa comprises 6 species of 6 genera i.e. Arcella discoides, Trinema sp., Paramecium cudatum, Vorticella campanula, Dileptus sp. and Colpodium sp. belonging to 6 family as Arcellidae, Trinematidae, Parameciidae, Vorticellidae, Tetrahymenidae, Dileptidae, 6 order and 4 class. During the observations Arcella discoides species was found dominant. Protozoa found all over in summer, winter and monsoon but species dilaptus sp. was absent in autumn season.

# 3.3 Copepoda

Copepoda composed 7 species of 5 genera such Cyclops strenuus, Cyclops vicinus, as Eucyclops Mesocyclops leuckarti, sp., Macrocyclops sp., Macrocyclops albidus and Thermocyclops sp. belonging to 1 family as Cyclopidae, 1 order and 1 class respectfully. During investigation Mesocyclops leuckarti dominant was the species of group Copepoda. Copepod presents throughout winter and summer season while species Macrocyclops And Thermocyclops sp. sp. were absent in autumn and monsoon season.

Ranjeeta and Mehra; Uttar Pradesh J. Zool., vol. 45, no. 20, pp. 181-189, 2024; Article no.UPJOZ.4225

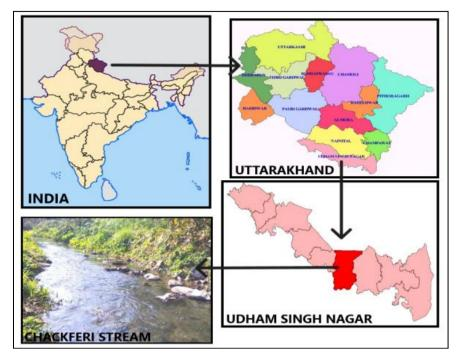


Fig. 2 Map of study area and sample site

Groups	Class	Order	Family	Genera & Species	
Rotifera	Monogononta	Ploima	Brachionidae	Brachionus calyciflorus Brachionus falcatus	
				Keratella sp.	
			Lecanidae	Monostyla sp.	
				Lecane sp.	
			Notommatidae Asplanchnidae	Cephalodella auriculata Asplanchna sp.	
			Trichoceridae	Trichocera sp.	
			Lepadellidae	Lepadella sp.	
	Bdelloidea	Bdelloida	Philodinidae	Roteria rotatoria	
Protozoa	Tubulinea	Arcellinida	Arcellidae	Arcella discoides	
	Silicofilosea	Euglyphida	Trinematidae	Trinema sp.	
	Oligohymenophorea	Peniculida	Parameciidae	Paramecium cudatum	
		Sessilida	Vorticellidae	Vorticella campanula	
		Hymenostomatida	Tetrahymenidae	Colpodium sp.	
	Litostomatae	Dileptida	Dileptidae	Dileptus sp.	
Copepoda	Maxillopoda	Cyclopoida	Cyclopidae	Cyclops vicinus	
				Cyclops strenuous	
				Eucyclops sp.	
				Mesocyclops leuckarti	
				Macrocyclops sp.	
				Macrocyclops albidus	
				Thermocyclops sp.	
Cladocera	Branchiopoda	Anomopoda	Daphniidae	Daphnia sp.	
			Moinidae	Moina micrura	
		Diplostraca	Chydoridae	Pleuroxus sp.	
Ostracoda	Podocopa	Podocopida	Cyprididae	Cypris sp.	
				Cyclocypris sp.	

# 3.4 Cladocera

Cladocera comprises 3 species of 3 genera i.e. *Daphnia sp., Moina micrura and Pleuroxus sp.* belonging to 3 family as Daphniidae, Moinidae, Chydoridae, 2 order and 1 class. *Moina micrura* was foun dominant species during investigation. Cladocera appears throughout in autumn, winter and summer while species *Pleuroxus sp.* absent in monsoon season.

#### 3.5 Ostracoda

Ostracoda composed 2 species of 2 genera such as *Cypris sp.* and *Cyclocypris sp.* belonging to 1 family as Cyprididae, 1 order and 1 class respectively. Ostracoda presents all over in autumn, winter, summer and monsoon season.

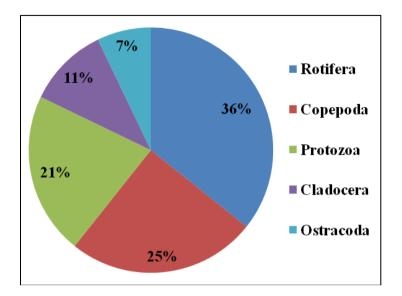
#### 4. DISCUSSION

Rotifers are the important components in aquatic ecosystem. They play a critical role in nutrient cycle within streams and river. Among the collected zooplankton, highest 10 spices of Rotifer were identified in the current study representing 2 order, 7 families and 9 genus respectively. Rotifer have been the most dominant group throughout the study period due to its adaptive behaviour, small body size, fast reproducing nature and different feeding ability. Their abundance found highest during summer and winter season due to moderate flow of water and high availability of food (Phytoplankton). These observations also found by (Jose and Sanalkumar, 2012), (Sharma 2020).

Table 2. Seasonal qualitative composition of zooplankton in Chackferi stream during study					
period 2020-22					


C No	Zooplankton Groups	Species		Season			
5.NO.			Autumn	Winter	Summer	Monsoon	
1.	Rotifera	Brachionus calyciflorus	+	+	+	+	
		Brachionus falcatus	+	+	+	+	
		Keratella sp.	+	+	+	+	
		Monostyla sp.	+	+	+	+	
		Lecane sp.	+	+	+	-	
		Cephalodella auriculata	+	+	+	+	
		Asplanchna sp.	+	-	+	+	
		Trichocera sp.	+	+	+	+	
		Lepadella sp.	+	+	+	+	
		Roteria rotatoria	+	+	+	+	
2.	Protozoa	Arcella discoides	+	+	+	+	
		Trinema sp.	+	+	+	+	
		Paramecium cudatum	+	+	+	+	
		Vorticella campanula	+	+	+	+	
		Colpodium sp.	+	+	+	+	
		Dileptus sp.	-	+	+	+	
3.	Copepoda	Cyclops vicinus	+	+	+	+	
		Cyclops strenuous	+	+	+	+	
		Eucyclops sp.	+	+	+	+	
		Mesocyclops leuckarti	+	+	+	+	
		Macrocyclops sp.	-	+	+	+	
		Macrocyclops albidus	+	+	+	+	
		Thermocyclops sp.	+	+	+	-	
4.	Cladocera	Daphnia sp.	+	+	+	+	
		Moina micrura	+	+	+	+	
		Pleuroxus sp.	+	+	+	-	
5	Ostracoda	Cypris sp.	+	+	+	+	
		Cyclocypris sp.	+	+	+	+	

Note: Presence of a species denoted by +; Absence of a species denoted by -



Ranjeeta and Mehra; Uttar Pradesh J. Zool., vol. 45, no. 20, pp. 181-189, 2024; Article no.UPJOZ.4225

Fig. 3. Species composition of zooplankton in Chackferi stream



#### Fig. 4. Some photographs of identified Zooplankton in Chackferi stream

a.Brachionus calyciflorus, b.Brachionus falcatus, c.Cephalodella auriculata, d.Roteria rotatoria, e. Cyclops vicinus, f. Cyclops strenuous, g.Mesocyclops leuckarti, h.Macrocyclops albidus, i.Arcella discoides, j.Paramecium cudatum, k.Vorticella campanula, I.Moina micrura

Copepods are small crustaceans and feed on matters. They are then preyed upon by larval micro algae, protozoan, detritus and organic fishes and transfer energy to higher trophic

levels. Copepoda was identified with 7 species, 1 order, 1 family and 5 genus in the current investigation. They also appear highest during summer and winter season may be due to dense condition of water column and favourable environmental condition which results have more food availability. Similar results were earlier made by Suresh, et al., 2009 in Tungabhadra river.

Cladocerans also known as 'water flea' are an important component in stream ecosystem. They are the major source of natural food for large fishes. Cladocera was found with 3 species, 2 order, 3 families and 3 genera during the study time period. They were most appearing in summer and autumn season this is may be due to low turbidity and settling of rain water and similar observation also found by (Kumar, 2014), (Marwa and Adel, 2018).

Protozoa play crucial role in aquatic food chain. They are the main source of food for micro and macro invertebrates. As predators they prey upon bacteria, algae and fungi. Protozoa was identified with 6 species, 6 order, 6 families and also 6 genera during the investigation. They were most appearing in summer and winter seasons, it may be due to presence high phytoplankton density in the stream water. Similar results also found by (Sarwade and Kamble, 2014) in Krishna river.

Ostracods have seed like appearance and found almost in all kind of aquatic environment. They actively prey upon algae, bacteria, diatoms, organic detritus and other small zooplankton and in turn serve itself as food source for many small and large fishes. Ostracoda was comprised with 2 species, 1 order, 1 family and 2 genera during the entire study period. They were mostly appearing during summer and winter season may be due to favourable environmental conditions for survival. Similar observation was earlier made by (Watkar and Barbate, 2013).

Among these, rotifers are considered key species for reflecting the water quality of the Chackferi stream due to their resilience in harsh conditions and adaptability. The seasonal composition of rotifer tends to dominated throughout the study because of their ability to thrive in nutrient-rich waters and it indicating that the stream is experiencing eutrophication. Zooplankton are sensitive to pollutants, including pesticides and chemical runoffs. Cladocerans

and ostracods decline in these conditions, as they are more sensitive to oxygen depletion and increased algal blooms, which are typical consequences of eutrophication. Seasonal changes in temperature also impact zooplankton composition. For instance, warmer temperatures often favor rotifers, copepods and protozoans while colder conditions support larger species like cladocerans and ostracods as shown in results. Hence these zooplankton communities act as early warning systems for the stream water quality. By continuously monitoring them, we can gain insights into the overall health of stream ecosystems and take necessary actions to address environmental stressors affecting water quality.

# 5. CONCLUSION

The presence and dominance of zooplankton species played significant role in the functioning of freshwater ecosystem. They exist in a wide range of environmental conditions and also considered as a good bio indicator to assess the pollution of freshwater body. As per the finding of this investigation zooplankton diversity of the Chackferi stream was found to be dominated by Rotifers followed by Copepods, Protozoans, Cladocerans and Ostracods. Species composition of zooplankton was highest during summer and winter, moderate in autumn and least in monsoon season. In this present investigation in Chackferi stream, the occurrence of Brachionus calyciflorus, Brachionus falcatus and Mesocyclops leuckarti, species reveals that the stream water gets organically polluted. Due to high effect of anthropogenic activities and agricultural runoff from surrounding agricultural fields the stream get highly eutrophicated. Thus, keeping in view the importance of the study, steps should be taken for the conservation, maintenance and restoration of this stream ecosystem.

#### DISCLAIMER (ARTIFICIAL INTELLIGENCE)

Author(s) hereby declare that NO generative AI technologies such as Large Language Models (ChatGPT, COPILOT, etc.) and text-to-image generators have been used during the writing or editing of this manuscript.

#### **COMPETING INTERESTS**

Authors have declared that no competing interests exist.

#### REFERENCES

- Babare, A. D., Babare, M. G., & Tat, M. B. (2019). Study on diversity of zooplanktons from *Kurnur Dam* in Akkalkot, Maharashtra. SSR Institute of International Journal of Life Sciences, 5(4), 2335-2340. https://doi.org/10.21276/SSR-IIJLS. 2019.5.4.1
- Battish, S. K. (1992). *Freshwater zooplankton of India*. Oxford and IBH Publishing Company.
- Bhavimani, H., Puttaiah, E. T., & Naik, M. (2016). Zooplankton study and some physicochemical parameters analysis of *Madikoppa* and *Benachi Pond*, Alnavar, Dharwad TQ/dist. Karnataka, India. *Global Journal for Research Analysis*, 5(3), 2277-8160.
- Bhosale, P. A. (2019). Variation of zooplankton and their population density in *Savitri River* at Poladpur, dist- Raigad, Maharashtra state, India. *Journal of Pharmacognosy* and *Phytochemistry*, 8(4), 1632-1634.
- Dutta, T. K., & Patra, B. C. (2013). Biodiversity and seasonal abundance of zooplankton and its relation to physico-chemical parameters of *Jamuna Bundh*, Bishnupur, India. *International Journal of Scientific and Research Publications*, *3*(8), 1-7.
- Edmondson, W. T. (1959). *Freshwater biology*. John Wiley and Sons.
- Jose, R., & Sanalkumar, M. G. (2012). Seasonal variations in the zooplankton diversity of *River Achencovil. International Journal of Scientific and Research Publications*, 2(11), 1-5.
- Joshep, B., & Yamakanamardi, M. S. (2011). Monthly changes in the abundance and biomass of zooplankton and water quality parameters in *Kukkarahalli Lake* of Mysore, India. *Journal of Environmental Bioscience*, 32, 551-557.
- Kumar, A. (2014). Studies on zooplankton diversity with special reference to dissimilarity similarity and index in glacial fed mountainous Goriganga River of Kumaun Himalava. Uttarakhand. India. Research Journal of Animal, Veterinary and Fishery Sciences, 2(3), 22-29.
- Kumar, M., & Khare, P. K. (2015). Diversity of plankton and their seasonal variation of

density in the Yamuna River at Kalpi, District Jalaun (UP) India. *Journal of Global Biosciences*, *4*(7), 2720-2729.

- Mahajan, V. S. (2018). Study of zooplankton population in *Mohabala Lake* near Bhadrawati, District-Chandrapur (MS), India. *International Journal of Research and Analytical Reviews*, *5*(3), 283-291.
- Marwa, I. A., & Adel, H. T. (2018). Community structure of zooplankton and water quality assessment of *Tigris River* within Baghdad/Iraq. *Applied Ecology and Environmental Sciences*, 6(2), 63-69. https://doi.org/10.12691/aees-6-2-4
- Ochang, S. N., Ayotunde, E. O., & Okey, I. B. (2005). Some aspects of the physicochemical and biological properties of *Cross River*, an inland water body in South-Eastern Nigeria. *Global Journal of Agricultural Sciences*, *4*, 139-148.
- Pennak, R. W. (1978). *Fresh-water invertebrates* of the United States (2nd ed.). John Wiley and Sons.
- Pradhan, V. P. (2014). Zooplankton diversity in freshwater *Wunna Lake. International Journal of Life Sciences*, *2*(3), 268-272.
- Ramesha, M. M., & Sophia, S. (2013). Species composition and diversity of plankton in the *River Seeta* at Seeta Nadi, the Western Ghats, India. *Advanced Bio Tech*, *12*(08), 20-26.
- Sarwade, A. B., & Kamble, N. A. (2014). Plankton diversity in *Krishna River*, Sangli, Maharashtra. *Journal of Ecology and the Natural Environment*, *6*(4), 174-181.

https://doi.org/10.5897/JENE2013.0409

- Sharma, J., & Dube, P. (2018). A critical evaluation of literature on zooplankton research in India. *International Journal of Current Research*, *10*(4), 68380-68382.
- Sharma, R. C. (2020). Habitat ecology and diversity of freshwater zooplankton of *Uttarakhand, Himalaya, India. Biodiversity International Journal, 4*(5), 188 -196.

https://doi.org/10.15406/bij.2020.04.0018

Suresh, B., Manjappa, S., & Puttaiah, E. T. (2009). The contents of zooplankton of the *Tungbhadra River*, near Harihar, Karnataka and the saprobiological analysis of water quality. *Journal of Ecology*  Ranjeeta and Mehra; Uttar Pradesh J. Zool., vol. 45, no. 20, pp. 181-189, 2024; Article no.UPJOZ.4225

and the Nature Environment, 1(9), 196-200.							
	Barbate, M. P. (2013).						
Studies on	zooplankton diversity						

of *River Kolar*, Saoner, Dist. Nagpur, Maharashtra. *Journal of Life Sciences and Technologies*, 1(1), 26-28.

**Disclaimer/Publisher's Note:** The statements, opinions and data contained in all publications are solely those of the individual author(s) and contributor(s) and not of the publisher and/or the editor(s). This publisher and/or the editor(s) disclaim responsibility for any injury to people or property resulting from any ideas, methods, instructions or products referred to in the content.

© Copyright (2024): Author(s). The licensee is the journal publisher. This is an Open Access article distributed under the terms of the Creative Commons Attribution License (http://creativecommons.org/licenses/by/4.0), which permits unrestricted use, distribution, and reproduction in any medium, provided the original work is properly cited.

Peer-review history: The peer review history for this paper can be accessed here: https://prh.mbimph.com/review-history/4225